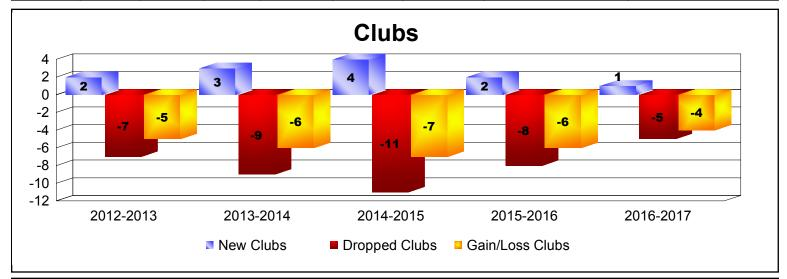
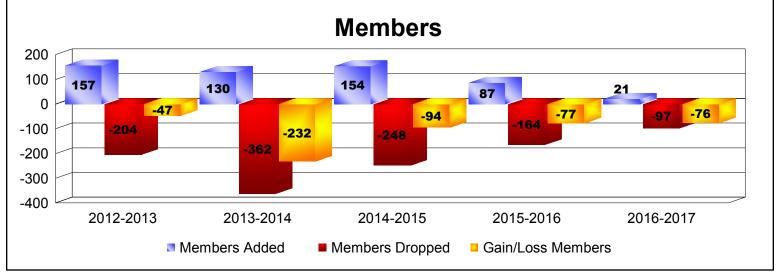
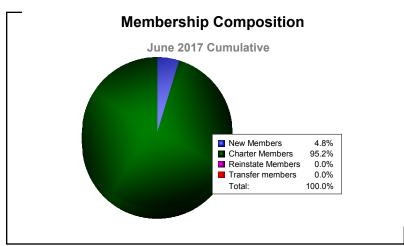
**Disbanded Districts**As of June 2017 Cumulative

Year	New Clubs	Dropped Clubs	Gain/ Loss Clubs	New Members	Charter Members	Reinstate Members	Transfer Members	Total Member Added	Total Members Dropped	Gain/ Loss Members
2012-2013	2	-7	-5	16	103	38	0	157	-204	-47
2013-2014	3	-9	-6	35	72	23	0	130	-362	-232
2014-2015	4	-11	-7	13	124	14	3	154	-248	-94
2015-2016	2	-8	-6	2	72	13	0	87	-164	-77
2016-2017	1	-5	-4	1	20	0	0	21	-97	-76
Average	2	-8	-6	13	78	18	1	110	-215	-105









MBR0065 Page 1 of 1 7/21/2017 12:50:22PM